2024/01/14 01:24 1/2 REF: Body Parts - Sub-30J

Table of Contents

REF: Body Parts - Sub-30J	
REF: Wheels, Brakes & Tires	1
Brake Pedal Mods	1
Custom trap style brake pedal	1
Mod for Using a Shifter Peg on the Brake Lever	3
Brake Pedal Pads / Risers	
Pics of Brake Pedals	

Last update: 2024/01/09 21:12

2024/01/14 01:24 1/6 REF: Body Parts - Sub-30J

Go To Technical Menu


REF: Body Parts - Sub-30J

Go To Technical Menu

REF: Wheels, Brakes & Tires

Brake Pedal Mods

Custom trap style brake pedal



The brake pedal has to be removed for cutting and shaping.


First, to cut the OEM 'arm' off with an angle grinder.

Then to shape it flat on top and the right side and drill & tap a hole to install the "Trap" Style pedal.

The existing pedal was cut off with an angle grinder. 2)







Brake arm sanded smooth on top and the side. 3)







Pedal fitted to mark the hole location. The hole was drilled with a 17/64" bit, and then threaded with a 5/16"-24 tap. (same bolt that comes with the Trap Shift Peg, or the same thread as used on the shifter)

This hole could have been drilled straight through with a nut on the end of the bolt but this way looks cleaner. 4)







This could be powder coated with the removal of the bushing in the brake arm.

This is how much was original cut off. 5) Final fit to match edges if needed. 6)

Bolted, painted and ready to go. 7)

2024/01/14 01:24 3/6 REF: Body Parts - Sub-30|




Mod for Using a Shifter Peg on the Brake Lever

This mod was also saws off the protruding edge of the pedal to drill and tap for a peg. This way you can match the brake pedal with the shifter peg.

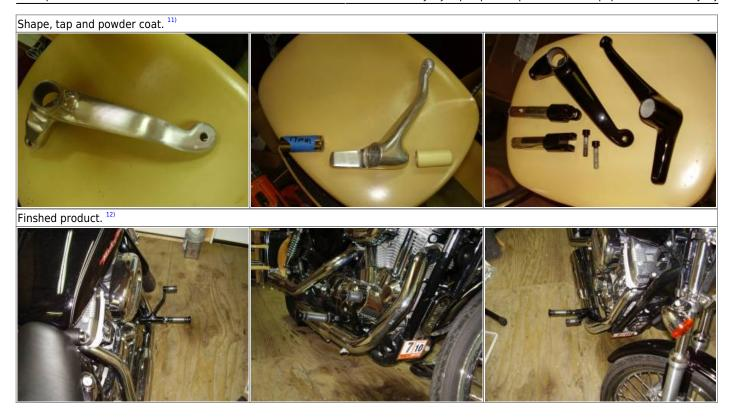




The stock brake pedal was cut off the lever.



The end was shaped and a hole was drilled and tapped 1/4"x20 to accept the shifter pedal. A 17mm socket was used to drive out the plastic sleeve before powder coating. Be sure to let the powder coater (if not you) all areas to tape off before application. Else the powder coat will end up hindering installation and / or operation.



Brake Pedal Pads / Risers

This is a pad from a Panhead brake pedal. 13)



Pics of Brake Pedals

2024/01/14 01:24 5/6 REF: Body Parts - Sub-30|



14

Go To Technical Menu

1)

photo by DK Custom of the XLFORUM

https://www.xlforum.net/forum/sportster-motorcycle-forum/sportster-motorcycle-era-specific-and-model-specific/efi-sportster-motorcycle-talk-2007-and-up/145738-sportster-winter-

makeover/page17?t=1582019&page=17

2) 3

photos by DK Custom of the XLFORUM

https://www.xlforum.net/forum/sportster-motorcycle-forum/sportster-motorcycle-era-specific-and-model-specific/efi-sportster-motorcycle-talk-2007-and-up/145738-sportster-winter-

makeover/page5?t=1582019&page=5

4) 6) 7)

photos by DK Custom of the XLFORUM

https://www.xlforum.net/forum/sportster-motorcycle-forum/sportster-motorcycle-era-specific-and-model-specific/efi-sportster-motorcycle-talk-2007-and-up/145738-sportster-winter-

makeover/page6?t=1582019&page=6

photo by DK Custom of the XLFORUM

https://www.xlforum.net/forum/sportster-motorcycle-forum/sportster-motorcycle-era-specific-and-model-specific/efi-sportster-motorcycle-talk-2007-and-up/145738-sportster-winter-

makeover/page6?t=1582019&page=6

8) 9)

photo by TazzinTroll of the XLFORUM

https://www.xlforum.net/forum/sportster-motorcycle-forum/sportster-motorcycle-era-specific-and-model-specific/rubber-mount-sportster-motorcycle-talk-2004-2006/38772-got-tired-of-brake-peddle?t=77774

photo by HarleyScuba of the XLFORUM

 $https://www.xlforum.net/forum/sportster-motorcycle-forum/sportster-motorcycle-accessories/94994-stuck-with-the-stock-brake-pedal/page2?t=790182\&page=2 \hfill _ 12) \hfill _ 12) \hfill _ 12)$

photos by HarleyScuba of the XLFORUM

https://www.xlforum.net/forum/sportster-motorcycle-forum/sportster-motorcycle-accessories/94994-stuck-with-the-stock-brake-pedal/page2?t=790182&page=2

13)

photo by Bob F of the XLFORUM

Last update: 2024/01/09 21:12

https://www.xlforum.net/forum/sportster-motorcycle-forum/sportster-motorcycle-era-specific-and-model-specific/rubber-mount-sportster-motorcycle-talk-2004-2006/38772-got-tired-of-brake-peddle/page5?t=77774&page=5

14

photo by renpia of the XLFORUM

https://www.xlforum.net/forum/sportster-motorcycle-forum/sportster-motorcycle-general-discussion-and-problems/33424-i-am-quitting-harley-s-forever/page3#post715969

From:

http://sportsterpedia.com/ - Sportsterpedia

Permanent link:

http://sportsterpedia.com/doku.php/techtalk:ref:body30j

Last update: 2024/01/09 21:12

